



© Ideal True Scholar (2016) (ISSN: 2067-7720) http://ijeas.truescholar.org

# CHARACTERIZATION OF RIVER NIGER SAND ATITOBE WITH IYOLOKO CLAY AS A BINDER FOR FOUNDRY APPLICATION

<sup>1</sup>A.O Apata, Y. Yunusa and <sup>2</sup>F. V. Adams

Department of Metallurgical and Materials Engineering, Federal Polytechnic Idah. Nigeria <sup>1</sup>School of Arts and Sciences. American University of Nigeria. Yola. Nigeria.

# Corresponding Author: A.O Apata

# ABSTRACT

This investigates the characterization River Silica study of Niger with Iyoloko in sand Itobe clay as additives for its possible uses sand casting at in the foundries. A measure of 5-25 % wt Iyoloko clay was added to the sand mixture in ratio 3:1. The chemical, physical and mechanical properties measured includes: chemical analysis of the Iyoloko clay, particle size, density, permeability, compatibility, mouldability, moisture content, green compression and shear strength, dry compression and shear strength. The results revealed that, addition of Iyoloko clay to River Niger Silica sand at Itobe, increased the mouldability, grain fineness number (G.F.N), both green and dry strength, slightly decreased the density, permeability and moisture content. These results shows that better properties is achievable by addition of Iyoloko clay to River Niger Silica sand and can be used to enhance the mould properties of foundry sand.

#### © Ideal True Scholar

KEYWORDS: Foundry Sand, Iyoloko Clay, Strength, Mouldability, Compatibility, Particle Size

### INTRODUCTION

The urgent need to develop the foundry industries in Nigeria in order to meet the technological development of the country has generated great interest in the characterization of the locally available materials. Silica sand is an extremely good material for casting moulds because it has the ability to withstand the temperature of the molten metal, can absorb and transmit heat, and has sufficient permeability to allow gasses generated during casting to pass between the particles without causing casting defects (Yaro et al., 2006, Aigbodion et al. 2008). Foundry sands are manufactured within strict particle size distributions to tailor the properties of the material to the intended casting process (Aigbodion et al. 2008, Burns. 1989, Asuquo. 1991). There are many deposit of silica sand for foundry applications scattered all over the country (Yaro et al., 2006, Asuquo and Bobo. 1991). The local foundry men have been using this without the knowledge of its physical, chemical and foundry (moulding) properties. Except these characteristics of the sand are known, it will be very difficult to use the sand and achieve the desired results. In a survey of sands used by some Nigerian foundries it was established that most of these foundries are using these sands without knowing their characteristics. The suitability of any particular sand for foundry mould production is determined by the properties and composition it possesses. These properties and composition are of great importance to both foundry engineers and technologists. Therefore, adequate investigations on sand are necessary before embarking on mould production. Therefore a research of this nature is very important and timely and this work is aimed at determining the chemical composition and physical properties of River Niger (Itobe deposit) and Iyoloko clay as an additive for foundry application.

#### Significant of the study

Complete independence of any nation, hinges on the local manufacture of machine. Meanwhile, the manufacturing sector of the economy contributes only 4% to the GDP. This low performance is attributed to low engineering capacity and knowhow. This work is a modest rise to tackle the challenge of importing syntactic binder such as bentonite. The study provides an opportunity for obtaining casting of satisfactory quality from sand casting.

# MATERIALS AND METHOD

# Materials

The materials that were used in this research are: River Niger natural sand collected from Itobe, located at the Eastern bank of River Niger in Ofu local government area of Kogi state. Iyoloko natural clay was collected from Iyoloko located at Ede Ideal Journal of Engineering and Applied Sciences (ISSN: 2067-7720) 2(3):124-128 Characterization Of River Niger Sand Atitobe With Iyoloko Clay As A Binder For Foundry Application

community (a southern part of Idah) in Idah local government area of Kogi state, moulding box, measurement cylinder, water, and aluminum scraps.

#### Equipment

The equipment that was used in this research are: moisture tester, permeability machine, strength universal testing machine, speedy mouldability machines, heat treatment furnace, and oven.

#### **Practical Size Analysis**

The particle size distributions of the Iyoloko clay and that of 75wt% silica sand 25% clay were determine using the American Foundry Society (AFS) specification (Yaro *et al.*, 2006, Nwajagu 1994).100g each of the dried samples was taken and introduced unto a set of sieves arranged in descending order of fineness (1.60-0.10mm) and shaken for 15minutes which is the recommended shaking time to achieve complete classification of the sand. The weight retained on each sieve was taken and expressed as percentages of the total sample weight. From the percentage weight retained and the grain fineness number (G.F.N) were computed.

#### **Bulk density**

The bulk density of the samples (Db) was determined by measuring the dry weight (D), suspended weight (S) and saturated weight (W) of the test samples. The bulk density was then computed from the relationship shown in Equation 1 (Nwajagu. 1994,Atama. *et al.* 2007).

$$\mathbf{Db} = \frac{\mathbf{D}}{\mathbf{W} - \mathbf{S}} \mathbf{g} / \mathbf{cm}^3 \tag{1}$$

#### **Moisture Content Determination**

The moisture contents were determined using a speedy moisture tester. A sample of each mixture was weighed on the weighing balance of the tester and then introduced into the flask of the moisture tester. A known weight of calcium carbide was added into the flask for 3 minutes which is the recommended shaking time and the percentage moisture content of the sample was read directly from the calibrated dial instrument at the top of the flask attached to the machine(Yaro*et al.*, 2006, Begeman and Amstrad. 1996).

# Production of standard samples for the determination of moulding characteristics of the sand

Standard test samples for the determination of moulding properties of the sand were prepared by mixing known weight (0-75%) of the silica sand and the percentage of the clay were varied from 5, 10, 15, 20and 25% were used, the mixture was packed into cylinder metal box and then rammed to obtain a cylindrical shape of dimension (6cm diameter by 6cm length). The produced samples for green properties are shown in Plate 1(Yaro*et al.*, 2006, Burns.1989).

After production, some of the produced test samples were baked at a temperature of 350°c for 5hours using electric heat treatment furnace, for the purpose of determining of the dry strength of the mould.



Plate 1: Standard test sample for the Green sand properties

#### Permeability

The test piece after ramming was subjected to a further pressure of 12KN/m<sup>2</sup> and then air was passed for 30seconds into the sample through an orifice of diameter 15mm. the volume of the air that was passed through the rammed sample in 30seconds was taken as permeability of the sand mixture (Muhammad *et al.* 2003,Nwankwo and Seghal. 1983).

#### Compatibility

The standard test sample was left in the cylinder of the reaming machine after the third drop it weight was taken as  $(W_1)$ , it was then drooped for the fourth time its final weight after the fourth drop was determined as  $(W_2)$ . The compatibility was then calculated using Equation (2) (Nwankwo and Seghal. 1983, Okezue 2004).

Compatibility = 
$$\frac{W1-W2}{W1}$$
 X 100(%) (2)

#### Mouldability

After ramming, the sand mixture test pieces was placed inside the moulability machine, was switch on and allowed to run with the test pieces inside until it stopped. The weight of the sample that fell out of the sieve on the machine was taken as (Wb) and the weight of the initial test pieces as (Wa). Then the mouldability of the test sample was calculated from Equation (3) (Ihomet al. 2006).

Mouldablity=
$$\frac{Wa-Wb}{Wa}$$
X 100(%) (3)

# Green/Dry Compressive and Shear Strength Determination

The green compressive strengths (GCS) and the green shear strengths (GSS) was determined immediately after ramming, while the dry compression strengths (DCS) and dry shear strength(DSS) were determined after baking the rammed pieces. For the compression strengths the samples was placed between two parallel plates of a compressible jig, while for the shear strengths the samples were placed between the parallel plates of the shear jig. The samples and the jigs were then placed on the universal sand testing machine in such

Ideal Journal of Engineering and Applied Sciences (ISSN: 2067-7720) 2(3):124-128 Characterization Of River Niger Sand Atitobe With Iyoloko Clay As A Binder For Foundry Application

a manner that the movable jaws clamped the sample to fracture in a slow but continuous movement without shock. The values of the strength were directly read from the calibrated scales attached to the machine (Okezue. 2004, Aponbiede. 2000).

#### **RESULT AND DISCUSSION**

The result of the chemical analysis of the clay is shown in Table1and the particle size analysis are shown in Tables 2and3. The results of the moisture

Table 1: Chemical composition of Iyoloko clay

content. Bulk density, permeability, compatibility and strengths are shown in Figures 1-7.

#### **Chemical Analysis**

The chemical analysis of the clay shows that it contains 79%SiO<sub>2</sub>, 8.79%Al<sub>2</sub>O<sub>3</sub>, 0.01%MgO and 0.02%S as in Table 1. The values are within the range of acceptable values for typical foundry sand (Aji*et al.*, 2015, Idenyi and Ani. 2006).

		mpositic	n or ryc	JOKO C	lay								
Compounds	SiO <sub>2</sub>	Al2O <sub>3</sub>	Fe <sub>2</sub> O <sub>3</sub>	CaO	MgO	K <sub>2</sub> O	Na <sub>2</sub> O	TiO <sub>2</sub>	$Cr_2O_3$	MnO	NiO	CuO	ZnO
%Composition	65.40	20.30	6.03	0.79	0.18	1.05	0.05	3.17	0.04	0.13	0.007	0.03	0.02

#### **Sieve Analysis**

The sieve analysis of the River Niger silica sand result shows that the sand has 28.96 Green fineness number (G.F.N) which make the sand to be coarse in nature and lower the bounding strength of the sand (Yaro *et al.*, 2006), while the result of the sieve analysis of the clay was 90.19G.F.N. On blending the River Niger silica sand and Iyoloko clay in ratio of 3:1 resulted to an increase in the G.F.N of River Niger silica sand from 28.96 to 36.14G.F.N, this indicate that addition of clay to this sand increased the fineness of the sand. Which means casting done with the mixture can resulted to good surface finish as shown in Plate 2.

Table 2: The Particle size analysis of Iyoloko clay

S/no	Sieve no	%Wt	Multiplier	Product
	( <b>mm</b> )	Retained		
1	1.60	0	5	0
2	1.00	0.01	10	1
3	0.71	0.14	20	2.8
4	0.63	1.00	30	30.0
5	0.40	2.24	40	89.6
6	0.31	16.15	50	807.5
7	0.20	32.59	70	2281.3
8	0.16	30.77	100	3077
9	0.12	11.05	140	1547
10	0.10	2.02	200	404
11	Pan	1.98	300	594
	Total	97.95		8834.2
	G.F.N			90.19

Table 3: The Particle size analysis of River Niger silica sand with Iyoloko clay

S/no	Sieve no	%Wt	Multiplier	Product	
	( <b>mm</b> )	Retained			
1	1.60	0	5	0	
2	1.00	13.5	10	135	
3	0.71	24.0	20	480	
4	0.63	8.5	30	255	
5	0.40	29.5	40	1180	
6	0.31	7.5	50	375	
7	0.20	6.0	70	420	
8	0.16	1.5	100	150	
9	0.12	1.2	140	168	
10	0.10	0.6	200	120	
11	Pan	0.2	300	60	
	Total	92.5		3343	
	G.F.N			36.14	



Plate 2: Surface appearance of Aluminum ingots casted from the blended sand

#### **Moisture Content**

From the result of the moisture content it was observed that the moisture content slightly decreased as the percentage of clay in the sand mixture. The moisture content decreased from 5.8 to1.7% at 5 and 25% addition of Iyoloko clay as shown in Figure 1. The values of the moisture content obtained is an indication that the sand developed plasticity faster with the additions of Iyoloko clay and these values obtained are within the acceptable limit (Asuquo and Bobo. 1991).

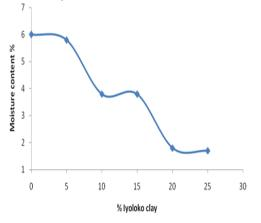


Figure1, Variation of % Moisture content with % of Iyoloko clay

#### **Bulk Density**

The bulk density slightly decreased as the percentage of clay increased in the sand e.g. the bulk density decreased from 1.68 to 1.54 g/cm<sup>3</sup> at 5 and 25% addition of clay (Figure 2). The slightly decreased of the bulk density is as a result of the bulk density of the clay which was found out to be 1.15 g/cm<sup>3</sup> and that of the silica sand 1.71 g/cm<sup>3</sup>.

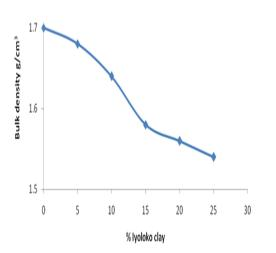


Figure 2, Variation of Bulk Density with % of Iyoloko clay

#### Permeability

The permeability of the sand mixture decreased to a minimum values of 86 at 25% addition of rice husk ash as shown in Figure 3, but the permeability values obtained are within the recommended acceptable limit for both ferrous and non-ferrous casting (Asuquo and Bobo. 1991) which means that mould produced from these blend will allowed escape of gasses freely from the casting hence reducing the chances of getting gas inclusions in the casting.

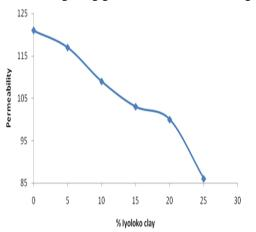


Figure 3, Variation of Permeability with % of Iyoloko clay

#### Mouldability and Compatibility

The mouldability and compatibility values increased as the percentage of Iyoloko clay in the sand mixture increases as in Figures 4 and 5, these means that as the percentage of Iyoloko clay increased the sand develop strong bounding.

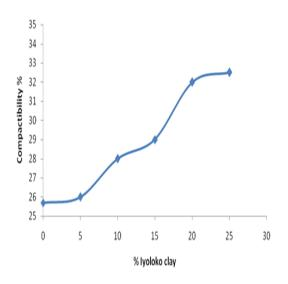


Figure 4, Variation of Compatibility with % of Iyoloko clay

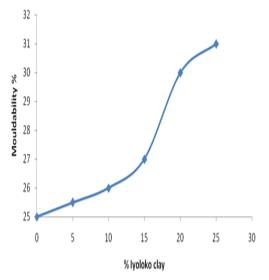


Figure 5, Variation of Mouldability with % Iyoloko clay

#### **Compression Strength and Shear Strength**

Figures 6 and 7 shows the compression strength and shear strength variation with Iyoloko clay, it shows that both the green and dry strength increases as increasing percentage of Iyoloko clay from 5% to 25% addition respectively. For example, the green compression strength increased from 19 to 42KN/m<sup>2</sup> and shear strength increased from 12 to 31KN/m<sup>2</sup>

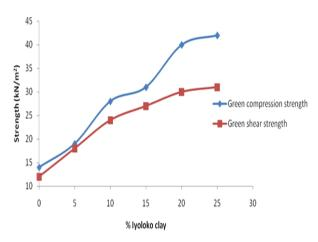


Figure 6, Variation of Green Strength with % of Iyoloko clay

The baking strength also increased at the percentage of the Iyoloko clay increased in the sand mixture, it means that the higher the Iyoloko clay. the more strength developed with the sand. Figure7 shows that increased the percentage of Iyoloko clay beyond 20% wt do not resulted to any further increases in strength of the sand. The increases in compression strength of green sands containing 20% wt Iyoloko clay indicate its binder properties.

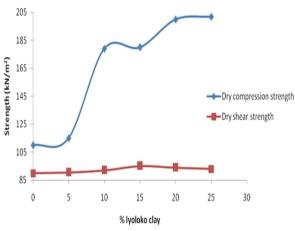


Figure 7, Variation of Dry Strength with % of rice husk ash

#### CONCLUSIONS

This study revealed that river Niger sand taken from River Niger at Itobe is alumino – silicate with physio – chemical properties that are suitable for non – ferrous alloy casting of low melting point because of its low refractoriness (1093<sup>o</sup>C). It responded well to "Iyoloko" clay binder that gave good mechanical properties to sand mould specimens. All investigated clay were found capable of being added up to amounts of 20% with their technological properties remaining at sufficient levels which provides an opportunity for obtaining casting of satisfactory quality from sand casting.

#### REFERENCES

Aigbodion.V.S, Hassan, S.B., Olajide, S.O., Agunloye, O.J., AbdulRahaman, A.S. and Okafor.G.E (2008). The use of rice husk ash as an aggregate for foundry sand mould production. Proceedings of 25<sup>th</sup> of N.M.S. pp16-22.

Aji D. A., Igu N., Oseni M. I., Apata A. O. and Baba G. (2015). Characterization of River Niger (Idah Deposit), Ochadamu and Uwowo Sands for Foundry Mould Production. Journal of Emerging Trends in Engineering and Applied Sciences 6 (5): pp295- 300.

Aponbiede O (2000). Development of oil-core for foundry application using local vegetable oil, unpublished Ph.D. thesis, Metallurgical Engineering, A.B.U, Zaria, pp24-120.

Atama E.O, Aye. A.E and Sunday F.O (2007). Possibility Of Using Locally Binders And Ochadamu Silica For The Production of Foundry Cores. Proceedings of 24<sup>th</sup> of N.M.S. pp25-32.

Asquo L.O and Bobo S.B (1991).Foundry Technology, ABC Publishers Ltd Nigeria, pp45-89. Begeman M.L And Amstrad B.H,(1969). Manufacturing Process sixth Edition, Published by prentice-hall of India private limited pp45-46.

Burns T.A (1.986). Foseco Foundry man's Handbook Pergamon Press. 9<sup>th</sup> Edition, London pp45-134.

Idenyi.N.E and Ani.N.M, (2006).Characterization of Abakaliki and UgbawkaRicke husks, Technical proceedings of the 22<sup>nd</sup> NMS, Annual Conferences, pp89-94.

Ihom.A.P, Jatau, J.S and Muhammed M.H (2006). The Assessment Of Honey As Binder for Core Making In Foundry Proceeding of 23<sup>rd</sup> of N.M.S pp40-45.

Muhammad M.H, Bawa, M.A, Akushi, n.t (2003).Characterization of Alkaleri and Gombe Foundry sands. Proceedings of the Nigeria Metallurgical Society, 20<sup>th</sup> Annual Conference and General meeting, Ajaokuta pp20-25.

Nwajagu .C.O (1994).Foundry theory and Practice ABC Publishers Ltd Nigeria pp120-229.

Okezue .V.I (2004). Comparative Study Of Cudliver And Candlenut Oils As Core Binders in Foundry Application, unpublished B-Eng project, Metallurgical Engineering, A.B.U, Zaria pp23-35.

Yaro. S. A and Aigbodion. V.S(2006). Suitability of Rayfield and Rukuba (Plateau-State) Sand deposits for Foundry applications, Africa Journal of Natural Sciences, 9, 167-176.